CITY OF LOGAN POLICE DEPARTMENT



2022 ANNUAL REPORT

Jerry Mellinger, Chief of Police

INTRODUCTION

On behalf of the men and women of the Logan Police Department, I am pleased to present the 2022 annual report. Through the narrative and statistics within this report, I hope to provide the residents of Logan further transparency between the police department and the community which we serve.

I am exceedingly proud of my sworn officers and civilian staff who bring to life this police department. Their hard work and diligence provide stability amongst the challenges of the always fluctuating criminal justice environment. We understand that building and maintaining strong relationships within our community is essential to achieving the critical relations needed to better serve and protect the City of Logan. For this reason, in conjunction with our community outreach initiatives, we will continue forward with our mission of preservation of life, reduction of fear and crime, and the protection of persons and property within our community.

I am truly honored to lead this organization. As we look ahead to the challenges of 2023, it is through mutual respect and support that allows us to succeed and grow as a community. We look forward to gaining new community partnerships and nurturing existing ones as we move forward in 2023. The Logan Police Department remains committed to keeping our community a safe place to live, work, and raise a family and we will do so through effective policing and community partnerships.

DEPARTMENT MISSION

The mission of the Logan Police Department is to create a safer Logan by reducing crime, ensuring the safety of our citizens, and building trust in partnership with our community.

DEPARTMENT MOTTO

The Department's motto is to "Serve and Protect". Personnel pride themselves on the personal touch service offered to the community. The department believes in its philosophies of grass roots policing and strive to be proactive rather than reactive. It is for this, and other reasons, that the community continues to strongly support its police department.

COMMUNITY RELATIONS

The cornerstone of the organization's philosophy is its community oriented, grass roots, customer-based service style policing effort. Employees strive to fulfill this goal by providing the citizens of Logan with a full range of police services 24 hours a day, 7 days a week, and 365 days a year. Both the Department and its employees are committed to providing exceptional service and maintaining an excellent "quality of life" environment for the public. Throughout the year, officers and staff can be seen at local festivals, motorcycle runs, and many other local events.

2022 SIGNIFICANT EVENTS

- The Police Department participated in many community outreach programs (see Community Outreach Initiatives section for a full list).
- Completed the first full year after the implementation of a Department wide Computer Aided Dispatch system.
- Celebrated the 100th Anniversary of the Logan Police Department.
- Completed the first full year with Tesla fleet implementation, saving nearly \$5500 in fuel costs.
- All Officers completed the State mandated twenty-four hours of Continuing Professional Training.
- Maintained certification through the Ohio Collaborative Community- Police Advisory Board.
- Patrolman Jason Gadrim retired after completing 25 years of service to the City of Logan.

BUDGET

The Logan Police Department's annual revised budget appropriation for 2022 was \$2,285,459.08. This was funded almost exclusively by the City's General Fund, which accounted for \$1,962,824.00 of the overall budget. The remaining \$320,635.08 was funded through Capital Improvements.

GRANTS RECEIVED

- Federal Ballistic Vest Program (BVP) \$3000.00
- 911 Grant \$112,422.00
- ARPA Wellness Grant \$20,293.54

STAFFING and ASSIGNMENTS

The following spreadsheets reflect staffing for the calendar year.

Position Police Department	Authorized Strength	January	February	March	April	Мау	June	July	August	September	October	November	December
Chief of Police	1	1	1	1	1	1	1	1	1	1	1	1	1
Captain	1	1	1	1	1	1	1	1	1	1	1	1	1
Lieutenant	3	3	3	3	3	3	3	3	3	3	3	3	3
Detective	2	2	2	2	2	2	2	2	2	2	2	2	2
Patrolman	9	9	9	9	9	9	9	9	9	9	9	8	8
SRO	3	3	3	3	3	3	2	2	3	3	3	3	3
Full Time Dispatcher*	3/4	3	3	3	3	3	4	4	4	4	4	3	3
Part Time Dispatcher	2	2	2	2	2	2	2	1	1	1	1	1	1
Records Clerk	1	1	1	1	1	1	1	1	1	1	1	1	1
Absent Positions		0	0	0	0	0	0	1	1	1	1	3	3

CRIME STATISTICS

Included within this report are several tables and figures analyzing Calls for Service (CFS) data, National Incident Based Reporting System (NIBRS) data and self-initiated traffic top data for our agency. **Tables 1 and 2** found in this section of the report show the last four years of data on an annual basis and should be used for comparison. **Figures 1 through 3** found in this section of the report are specific to 2022 data only.

Figures 4 through 6 found in this section of the report are specific to 2022 self-initiated traffic stop data.

CFS DATA – Table 1 is a detailed listing of all CFS to the Logan Police Department. This list reflects the CFS as they were reported from the caller to the Dispatcher. This table does not reflect changes made to the original CFS due to a status change such as unfounded or a change to a more accurate call type.

Table 1: CFS Data.

Type of Call for Service	2019	2020	2021	2022
911 Hang ups	73	62	35	54
Accident/Property only	221	184	216	182
Accident/Injury	35	25	29	4
Accident-Hit/Skip property	70	72	71	58
Accident-Hit/Skip injury	0	1	2	3
Alarm Calls	203	192	215	209
Animal Complaint	58	92	92	138
Assault	76	28	53	50
Assist other unit	290	248	237	231
Bad Check/forgery/Identity				
Fraud	9	6	11	25
Burglary	97	106	67	65
Civil Complaints	92	73	45	39
Criminal Damaging	38	18	18	22
Criminal Mischief	33	20	21	19
Criminal Trespass	100	181	76	85
Code Enforcement Calls ³				309
Disorderly Conduct	75	95	87	102
Disabled/Abandoned Vehicles	95	65	70	70
DOA	10	7	10	11

Domestic/Disturbances 225 254 203 125 Drug Complaints 105 69 75 66 Drunk 90 51 36 33 Emergency Squad needed 0 0 1 16 Escorts/Parades 75 62 43 50 Explosions 1 1 1 2 Fight 96 68 61 53 Fight 96 68 61 53 Fire Calls 41 21 13 17 Follow-ups 15 23 6 3 Found Property 107 66 73 88 Found Property 107 60 11 <th>Dog Bito</th> <th>5</th> <th>0</th> <th>0</th> <th>Л</th>	Dog Bito	5	0	0	Л
Drug Complaints 105 69 75 68 Drunk 90 51 36 33 Emergency Squad needed 0 0 1 16 Escorts/Parades 75 62 43 50 Explosions 1 1 1 1 2 Explosions 1 1 1 1 2 3 50 50 6 68 61 53 50 50 50 68 61 53 50 50 50 50 66 68 61 53 50 <	Dog Bite		8	9	125
Drunk 90 51 36 33 Emergency Squad needed 0 0 1 16 Escorts/Parades 75 62 43 50 Explosions 1 1 1 1 2 Fight 96 68 61 52 56 51 51 52 6 52 56 52 56 52 56 52 56 52 56 52 57 56 52 41 31 17 56 57 56 52 56 52 56 52 56 52 56 52 56 52 56 52 56 52 56 52 56 52 56 52 56 52 56 52 56 52 56 52 56 52 56 52 52 56 52 52 56 52 52 56 52 52 52 52					
Emergency Squad needed 0 0 0 1 16 Escorts/Parades 75 62 43 56 Explosions 1 1 1 1 1 2 Fight 96 68 61 53 Fire Calls 41 21 13 17 Follow-ups 15 23 6 73 Found Property 107 66 73 88 Homicides 0 1 0 0 1 0 1 0 1 0 10 Investigative Complaints 1083 1289 872 723 Juvenile Complaints 162 110 112 154 Mental 67 45 71 89 Missing Persons/Returned 29 40 39 31 Motorist Assists 396 386 325 389 Person with a gun/knife 20 14 6 19 Nature Unknown 64 61 45 27 Neighbor Complaints 71 168 111 83 Prowler 56 51 10 5 Rape 6 6 8 4 Other Sexual Offenses 29 20 16 34 Robbery 5 4 1 2 Shooting/Shots fired 10 5 7 5 Stabbing 4 0 0 1 Stolen Vehicle 38 60 34 22 Recovered Stolen Vehicle 15 19 14 5 Special Detail 5 3 3 3 5 Suicide/Suicidal 67 42 36 33					
Escorts/Parades 75 62 43 56 Explosions 1 1 1 1 1 1					
Explosions 1					16
Fight 96 68 61 52 Fire Calls 41 21 13 17 Follow-ups 15 23 6 3 Found Property 107 66 73 88 Homicides 0 1 0 0 Investigative Complaints 1083 1289 872 723 Juvenile Complaints 162 110 112 154 Theft 520 411 347 38 Mental 67 45 71 89 Missing Persons/Returned 29 40 39 31 Motorist Assists 396 386 325 38 Person with a gun/knife 20 14 6 15 Neighbor Complaints 71 168 111 83 Prowler 56 51 10 5 Rape 6 6 8 6 1 15 Road Blocked <	-				50
Fire Calls 41 21 13 17 Follow-ups 15 23 6 3 Found Property 107 66 73 88 Homicides 0 1 0 0 Investigative Complaints 1083 1289 872 723 Juvenile Complaints 162 110 112 154 Theft 520 411 347 38 Mental 67 45 71 89 Missing Persons/Returned 29 40 39 33 Motorist Assists 396 386 325 38 Person with a gun/knife 20 14 6 15 Neighbor Complaints 71 168 111 83 Prowler 56 51 10 5 Rape 6 6 8 4 Other Sexual Offenses 29 20 16 34 Road Blocked 8 6			_	_	2
Follow-ups 15 23 6 3 88 Found Property 107 66 73 88 Homicides 0 1 0 0 Investigative Complaints 1083 1289 872 723 Juvenile Complaints 162 110 112 154 Theft 520 411 347 388 Mental 67 45 71 89 Missing Persons/Returned 29 40 39 33 Motorist Assists 396 386 325 389 Person with a gun/knife 20 14 6 15 Neighbor Complaints 71 168 111 83 Prowler 56 51 10 5 Rape 6 6 8 4 Other Sexual Offenses 29 20 16 34 Road Blocked 8 6 1 15 Robbery 5 <td></td> <td></td> <td></td> <td></td> <td>51</td>					51
Found Property 107 66 73 88 Homicides 0 1 0 0 Investigative Complaints 1083 1289 872 723 Juvenile Complaints 162 110 112 154 Theft 520 411 347 388 Mental 67 45 71 89 Missing Persons/Returned 29 40 39 33 Motorist Assists 396 386 325 389 Person with a gun/knife 20 14 6 15 Nature Unknown 64 61 45 27 Neighbor Complaints 71 168 111 83 Prowler 56 51 10 5 Rape 6 6 8 4 Other Sexual Offenses 29 20 16 34 Road Blocked 8 6 1 15 Robbery 5 <td< td=""><td></td><td></td><td></td><td>13</td><td>17</td></td<>				13	17
Homicides	-	15	23	6	1
Investigative Complaints 1083 1289 872 723 Juvenile Complaints 162 110 112 154 Theft 520 411 347 388 Mental 67 45 71 89 Missing Persons/Returned 29 40 39 33 Motorist Assists 396 386 325 389 Person with a gun/knife 20 14 6 15 Nature Unknown 64 61 45 27 Neighbor Complaints 71 168 111 83 Prowler 56 51 10 5 Rape 6 6 8 4 Other Sexual Offenses 29 20 16 34 Road Blocked 8 6 1 15 Robbery 5 4 1 2 Shooting/Shots fired 10 5 7 3 Stolen Vehicle 38	Found Property	107	66	73	88
Juvenile Complaints 162 110 112 154 Theft 520 411 347 388 Mental 67 45 71 89 Missing Persons/Returned 29 40 39 32 Motorist Assists 396 386 325 389 Person with a gun/knife 20 14 6 15 Nature Unknown 64 61 45 27 Neighbor Complaints 71 168 111 81 Prowler 56 51 10 5 Rape 6 6 8 4 Other Sexual Offenses 29 20 16 34 Road Blocked 8 6 1 15 Robbery 5 4 1 2 Shooting/Shots fired 10 5 7 7 Stabbing 4 0 0 3 Stolen Vehicle 38 60 <	Homicides	0	1	0	0
Theft 520 411 347 388 Mental 67 45 71 89 Missing Persons/Returned 29 40 39 31 Motorist Assists 396 386 325 389 Person with a gun/knife 20 14 6 15 Nature Unknown 64 61 45 27 Neighbor Complaints 71 168 111 81 Prowler 56 51 10 5 Rape 6 6 8 4 Other Sexual Offenses 29 20 16 34 Road Blocked 8 6 1 15 Robbery 5 4 1 2 Shooting/Shots fired 10 5 7 3 Stabbing 4 0 0 3 Stolen Vehicle 38 60 34 22 Recovered Stolen Vehicle 15 19	Investigative Complaints	1083	1289	872	723
Mental 67 45 71 85 Missing Persons/Returned 29 40 39 32 Motorist Assists 396 386 325 385 Person with a gun/knife 20 14 6 15 Nature Unknown 64 61 45 27 Neighbor Complaints 71 168 111 83 Prowler 56 51 10 5 Rape 6 6 8 4 Other Sexual Offenses 29 20 16 34 Road Blocked 8 6 1 15 Robbery 5 4 1 2 Shooting/Shots fired 10 5 7 3 Stabbing 4 0 0 3 Stolen Vehicle 38 60 34 22 Recovered Stolen Vehicle 15 19 14 3 Special Detail 5 3 3 3 Suicide/Suicidal 67 42 36 33<	Juvenile Complaints	162	110	112	154
Missing Persons/Returned 29 40 39 31 Motorist Assists 396 386 325 385 Person with a gun/knife 20 14 6 15 Nature Unknown 64 61 45 27 Neighbor Complaints 71 168 111 81 Prowler 56 51 10 5 Rape 6 6 8 6 Other Sexual Offenses 29 20 16 34 Road Blocked 8 6 1 15 Robbery 5 4 1 2 Shooting/Shots fired 10 5 7 7 Stabbing 4 0 0 1 Stolen Vehicle 38 60 34 22 Recovered Stolen Vehicle 15 19 14 3 Special Detail 5 3 3 3 Suicide/Suicidal 67 42 36 33	Theft	520	411	347	388
Motorist Assists 396 386 325 385 Person with a gun/knife 20 14 6 15 Nature Unknown 64 61 45 27 Neighbor Complaints 71 168 111 83 Prowler 56 51 10 5 Rape 6 6 8 6 Other Sexual Offenses 29 20 16 34 Road Blocked 8 6 1 15 Robbery 5 4 1 2 Shooting/Shots fired 10 5 7 7 Stabbing 4 0 0 3 Stolen Vehicle 38 60 34 22 Recovered Stolen Vehicle 15 19 14 3 Special Detail 5 3 3 3 Suicide/Suicidal 67 42 36 33	Mental	67	45	71	89
Person with a gun/knife 20 14 6 15 Nature Unknown 64 61 45 27 Neighbor Complaints 71 168 111 83 Prowler 56 51 10 5 Rape 6 6 8 4 Other Sexual Offenses 29 20 16 34 Road Blocked 8 6 1 15 Robbery 5 4 1 2 Shooting/Shots fired 10 5 7 7 Stabbing 4 0 0 3 Stolen Vehicle 38 60 34 22 Recovered Stolen Vehicle 15 19 14 3 Special Detail 5 3 3 3 Suicide/Suicidal 67 42 36 33	Missing Persons/Returned	29	40	39	31
Nature Unknown 64 61 45 27 Neighbor Complaints 71 168 111 81 Prowler 56 51 10 5 Rape 6 6 8 6 Other Sexual Offenses 29 20 16 34 Road Blocked 8 6 1 15 Robbery 5 4 1 2 Shooting/Shots fired 10 5 7 7 Stabbing 4 0 0 3 Stolen Vehicle 38 60 34 22 Recovered Stolen Vehicle 15 19 14 3 Special Detail 5 3 3 3 Suicide/Suicidal 67 42 36 33	Motorist Assists	396	386	325	389
Neighbor Complaints 71 168 111 83 Prowler 56 51 10 9 Rape 6 6 8 4 Other Sexual Offenses 29 20 16 34 Road Blocked 8 6 1 15 Robbery 5 4 1 2 Shooting/Shots fired 10 5 7 7 Stabbing 4 0 0 1 Stolen Vehicle 38 60 34 22 Recovered Stolen Vehicle 15 19 14 3 Special Detail 5 3 3 3 Suicide/Suicidal 67 42 36 33	Person with a gun/knife	20	14	6	15
Prowler 56 51 10 5 Rape 6 6 8 4 Other Sexual Offenses 29 20 16 34 Road Blocked 8 6 1 15 Robbery 5 4 1 2 Shooting/Shots fired 10 5 7 7 Stabbing 4 0 0 3 Stolen Vehicle 38 60 34 22 Recovered Stolen Vehicle 15 19 14 3 Special Detail 5 3 3 3 Suicide/Suicidal 67 42 36 31	Nature Unknown	64	61	45	27
Rape 6 6 8 4 Other Sexual Offenses 29 20 16 34 Road Blocked 8 6 1 15 Robbery 5 4 1 2 Shooting/Shots fired 10 5 7 7 Stabbing 4 0 0 1 Stolen Vehicle 38 60 34 22 Recovered Stolen Vehicle 15 19 14 3 Special Detail 5 3 3 3 Suicide/Suicidal 67 42 36 31	Neighbor Complaints	71	168	111	81
Other Sexual Offenses 29 20 16 34 Road Blocked 8 6 1 15 Robbery 5 4 1 2 Shooting/Shots fired 10 5 7 7 Stabbing 4 0 0 3 Stolen Vehicle 38 60 34 22 Recovered Stolen Vehicle 15 19 14 3 Special Detail 5 3 3 3 Suicide/Suicidal 67 42 36 31	Prowler	56	51	10	5
Road Blocked 8 6 1 15 Robbery 5 4 1 2 Shooting/Shots fired 10 5 7 7 Stabbing 4 0 0 3 Stolen Vehicle 38 60 34 22 Recovered Stolen Vehicle 15 19 14 3 Special Detail 5 3 3 3 Suicide/Suicidal 67 42 36 31	Rape	6	6	8	4
Robbery 5 4 1 2 Shooting/Shots fired 10 5 7 2 Stabbing 4 0 0 1 Stolen Vehicle 38 60 34 22 Recovered Stolen Vehicle 15 19 14 3 Special Detail 5 3 3 3 Suicide/Suicidal 67 42 36 31	Other Sexual Offenses	29	20	16	34
Shooting/Shots fired 10 5 7 7 Stabbing 4 0 0 1 Stolen Vehicle 38 60 34 22 Recovered Stolen Vehicle 15 19 14 3 Special Detail 5 3 3 3 Suicide/Suicidal 67 42 36 31	Road Blocked	8	6	1	15
Stabbing 4 0 0 3 Stolen Vehicle 38 60 34 22 Recovered Stolen Vehicle 15 19 14 3 Special Detail 5 3 3 3 Suicide/Suicidal 67 42 36 31	Robbery	5	4	1	2
Stolen Vehicle 38 60 34 22 Recovered Stolen Vehicle 15 19 14 3 Special Detail 5 3 3 3 Suicide/Suicidal 67 42 36 31	Shooting/Shots fired	10	5	7	7
Stolen Vehicle 38 60 34 22 Recovered Stolen Vehicle 15 19 14 3 Special Detail 5 3 3 3 Suicide/Suicidal 67 42 36 31	Stabbing	4	0	0	1
Special Detail 5 3 3 Suicide/Suicidal 67 42 36 31		38	60	34	22
Suicide/Suicidal 67 42 36 31	Recovered Stolen Vehicle	15	19	14	3
Suicide/Suicidal 67 42 36 31	Special Detail	5	3	3	7
	-	67	42	36	31
• • • • • • • • • • • • • • • • • • • •					352
Unknown 57 41 29 27	· · · · · · · · · · · · · · · · · · ·				27
				_	18
					138

Open Door	29	19	13	23
Traffic Offense	66	27	18	30
Traffic Stops ¹	970	773	801	503
Warrant/Civil Process	203	185	160	147
Welfare Checks	239	209	187	255
All other misc. call types ²	44	83	225	182
Total	7311	6764	5796	5832

Table 1: Number of calls for service broken into different Types.

- 1 Call type started late 2017. Most of the previous call types for this will be under Traffic Offenses.
- 2 To include Notes for record, prisoner transports, etc.
- 3 Call type started in 2021

REPORT DATA

Table 2 is an abbreviated listing of actual offenses. This table does not reflect all offenses for 2022, only those reports that are typically considered of general interest to the public.

Table 2: Report Data.

Offenses	2019	2020	2021	2022
Assault: all	98	52	55	57
Breaking and entering	49	43	13	10
Burglary	45	33	12	13
Criminal Damaging/Vandalism	28	18	45	7
Criminal Mischief	123	103	39	61
Criminal Trespass	94	122	43	60
Disorderly Conduct	218	182	78	98
Drug Offenses	105	101	16	45
Drug Para/Instruments	110	100	49	39
Domestic/Disturbances	64	64	38	45
Violating a Protection Order	32	33	17	14
Harassment	17	14	4	11
Homicides	0	0	0	0
Menacing	56	39	13	29
Motor Vehicle Theft	11	8	4	17
OVI	19	18	10	21
Rape	14	7	3	13
Other Sex Crimes	32	7	8	14
Robbery	6	4	1	0
Theft	444	359	137	241
Totals	1565	1307	585	795

Figure 1: Number of CFS by days of the week.

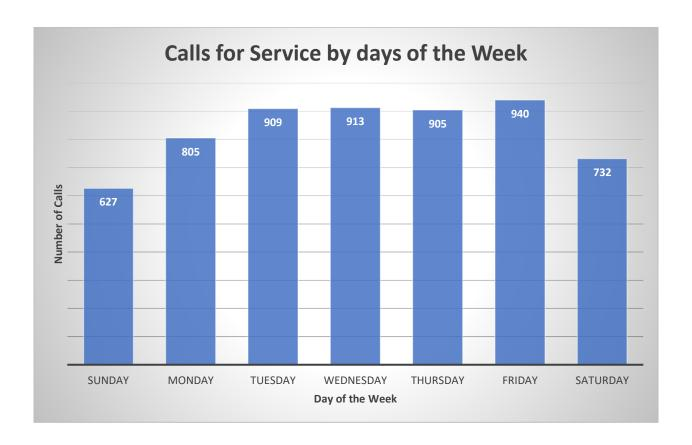


Figure 1 Illustrates that CFS volume rises as the week progresses. This data reflects CFS from January 1, 2022, through December 31, 2022.

Figure 2: Number of Offense Reports by days of the week.

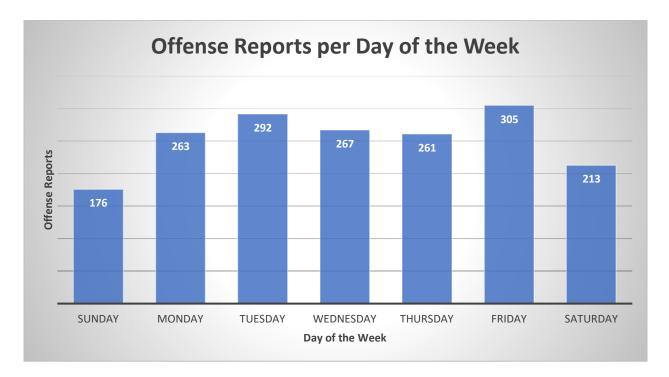


Figure 2 Illustrates that offense reports volume rises as the week progresses. This data reflects offense reports from January 1, 2022, through December 31, 2022.

Figure 3: City of Logan Geocode map.

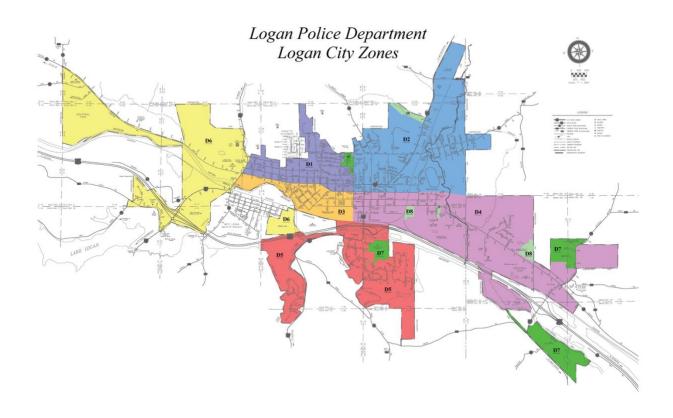


Figure 2 illustrates the districts of the City of Logan broken down into Geocodes for CFS reporting purposes.

Figure 3: Number of CFS per Geocode.

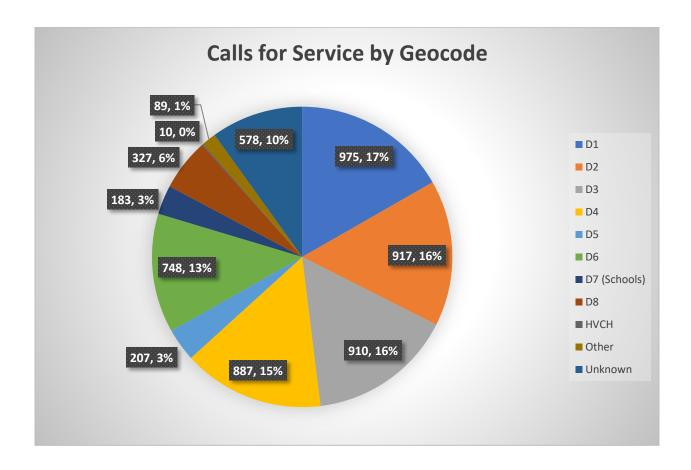


Figure 3 Illustrates the CFS per Geocode district. "Unknown" is over reported due to the unknown nature of the Geocode when a CFS is taken.

Note: HVCH is Hocking Valley Community Hospital.

Figure 4: Self-initiated traffic stops by race.

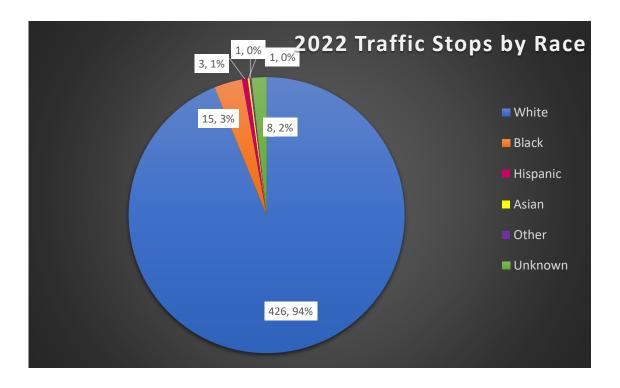


Figure 5: Total self-initiated traffic stops data chart.

2022 Traffic Stats		
Total Stops	454	
Total Stops with Citations	81	
Total Stops with Warnings	372	
Stops with no data	1	
Total Males	318	
Total Female	128	
		Percentages
White	426	93.83
Black	15	3.30
Hispanic	3	0.66
Asian	1	0.22
Other	1	0.22
Unknown	8	1.76

Figure 4 and **Figure 5** illustrate the number of self-initiated traffic stops by race and the percentage of total self-initiated traffic stops that number represents.

Figure 6: Self-initiated traffic stop, citations versus warnings.

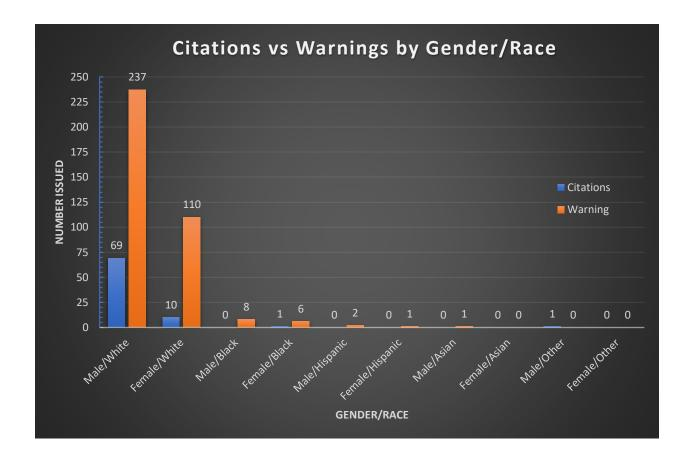



Figure 6 illustrates the number of self-initiated traffic stops, citations versus warnings as they relate to race and gender.

COMMUNITY OUTREACH INITIATIVES

SHOP WITH A COP:

Taking place during the Christmas season, this unique experience provides for a number of children in need throughout the community while creating positive relationships with law enforcement. Annually, uniformed first responders from various local and state offices, healthcare workers, and veterans volunteer their time to shop with the children at the local Walmart. In 2022, the Shop with a Cop program assisted 285 families throughout our community with a total contribution of just over \$41,000.



K9 OFFICER DEMONSTRATIONS:

Throughout the year, K9's Bungge and Anni travel throughout the community providing demonstrations to local charitable organizations as well as to our local schools. Additionally, the Logan Police Department K9's present demonstrations to members of Tri-County Technical High School's criminal justice program and participates in their annual job fair.



SAVE CHRISTMAS FROM THE GRINCH:

A local realty business in Logan, initiated a program this year, "Save Christmas from the Grinch". The local business donated a Santa Mailbox in front of their storefront, where local children could send a letter to Santa, and it would be answered. The other part of the program involved the business posting on social media, the local newspaper, and radio stations about the "Grinch" being seen locally trying to steal the letters from the mailbox. The program culminated with an event in downtown Logan, where local children were given "Heart" stickers and when the "Grinch" arrived, Officers from the Logan Police Department arrested the Grinch, and the children placed the heart stickers on his costume. The Grinch was transported by the Logan PD officers in marked cruisers and then brought back a short time later to the event. When the Grinch emerged from the cruiser, officers advised that his heart grew while in jail thanks to the children, so they let him out. The Grinch then wished everyone a Merry Christmas and lead in the singing of Christmas Carols. Children were allowed to have pictures taken with the Grinch and the participating Officers after the event. Due to the popularity of the event, it's scheduled to continue next year.



LPD MOUNTED POLICE PROGRAM:

Established in 2019, by Patrolman John Sharp, the mounted unit worked the Veterans and Christmas parades as well as several Athens events in support of the Athens Police Department. The unit has established itself as a popular community relations tool as well as an effective crowd control measure.



COFFEE WITH A COP:

Coffee with A Cop was launched in Hawthorne, California in 2011 with a focus on finding ways for Law Enforcement to interact more successfully with the citizens they served each day. Community policing has long been considered a framework for establishing trust between the community and the police. However, over time the character and composition of our community has changed due to shifting demographics, more commuters, and the introduction of different communication methods such as websites and social media. Coffee with a Cop events are now held in all 50 states and is one of the most successful community oriented policing programs across the country. The program has also expanded outside of the United States to Canada, Europe, Australia, Africa, and Latin America. The key to Coffee with a Cop's growing success is that it opens the door for interactions outside of the crisis situations that typically bring law enforcement officers and community members together.

ANNUAL BICYCLE GIVEAWAY:

Annually, the Logan Police Department and Out of the Boat Ministries, restores the many bicycles that have been recovered, impounded, or seized and donates them back to underprivileged members of the community. During this event, members of the community that receive a bike can make a donation that goes towards Shop with a Cop.

DRUG TAKE BACK INITIATIVE:

In 2022 the Police Department teamed up with the Major Crimes Unit for the nationwide annual Drug Take Back Day, where 28.7 pounds of prescription medications were collected. These medications were received and properly disposed of from our community. This program keeps these medications out of our water supply and out of our landfills. In addition, disposing of these drugs properly keeps them out of homes where thefts or misuse of these medications could be a possibility.

SCHOOL RESOURCE OFFICER PROGRAM:

Initiated in early 2000, this is the first major community relations program initiated by the Logan Police Department, and it's still the most popular and well-known community program in the department. The SRO program has evolved from simply having a patrol officer based at the school for public safety, to a comprehensive program involving elementary, middle school and high school students throughout the school district. The SROs conduct educational programs at the schools that include drug and alcohol prevention, cyberbullying awareness, safe driving, and general health and wellness education to students in the community. The SROs serve as mentors, counselors, and advocates for at risk students in the schools. They provide a positive role model for many kids who lack any structure or positive influence in their homes.

OFFICER PHIL:

The Officer Phil safety program teaches children about stranger danger, the negative effects of bullying, fire safety, and internet safety through fun interactive lesson plans, with the idea of bringing child safety lessons to elementary schools. These programs are continued throughout the year by our School Resource Officers.

POLICING FOR OUR COMMUNITY:

Created in 2017, Policing for our Community is a Department authorized Facebook Page and community outreach program initiated by Midnight shift personnel. The program allows the midnight shift to post timely crime watch information, safety tips, and explanations of various city ordinances to keep the public informed and educated concerning local police matters. The program has also donated thousands of dollars' worth of toys, bicycles, gift cards, and other goods to members of the community while out conducting patrol duties. This program has become hugely popular in the community, garnering nearly 68,000 thousand followers.

2022 GOALS (revisited)

- Maintain full staffing levels.
 (1 Retirement, 1 Transition to new position)
- Complete the integration of the fingerprint scanner into the new CAD system. (In Progress)
- Complete the integration of the Axon camera system into the new CAD software. (Complete)
- Continue collaboration with Enterprise Fleet Management. (Complete)
- Send Officers to first line supervisor training. (Complete)
- Conduct a needs assessment and design study for a new public safety facility. (In Progress)

2023 GOALS

- Attain full staffing levels.
- Complete the integration of the fingerprint scanner into the new CAD system
- Establishment of the CordicoShield Officer Wellness program
- Continue collaboration with Enterprise Fleet Management.
- Promote one Officer to the rank of Lieutenant to fill a vacant position due to retirement.